JASON K. 4-15-08 RANGE 4

Not as Fast as you Think

RULES: Practical Shooting Handbook, Latest Edition **COURSE DESIGNER:** Robert Knott, CVSSC

START POSITION: Standing in shooting Box A, facing downrange, hands above respective shoulders.

STAGE PROCEDURE

On signal, draw and engage targets T1 – T5 with only two rounds each. Make a mandatory reload, and engage targets T1-T5 with only one round each.

SCORING

SCORING:	Virginia count, 15 rounds, 75 points
TARGETS:	5 IPSC
SCORED HITS:	Best 3 per IPSC
START-STOP:	Audible - Last shot
PENALTIES:	Procedural. -10
	No-shoot hit. -10
	Extra shot. -10
	Extra hit. -10
	Miss. -10

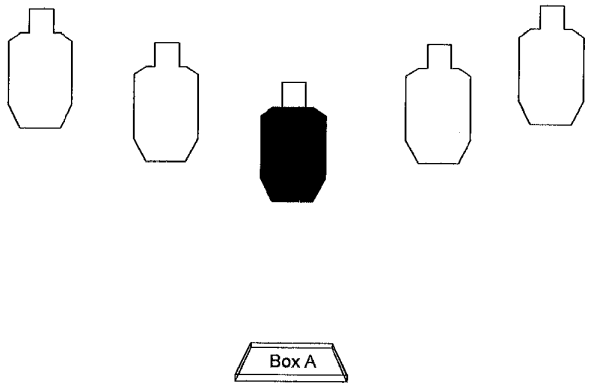

SETUP NOTES:

RO NOTES:

PAUL
4-13-08

RANGE 5

SPEED BOX'S & WALLS

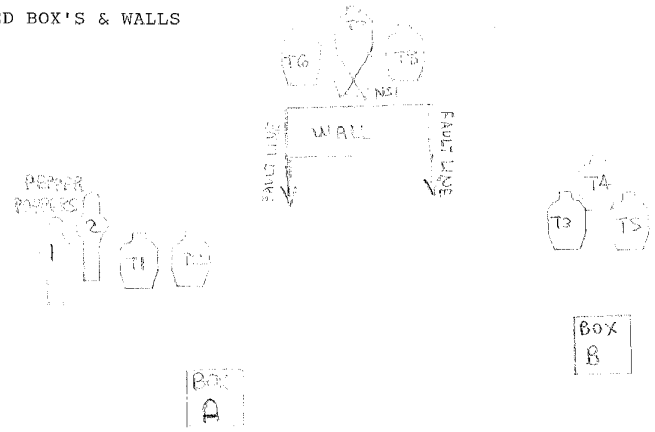

STAGE DESIGN: Hellard
SCORING: Comstock
TARGETS: 8 IPSC paper, 2 Pepper Poppers
ROUNDS/POINTS: 18 rounds, best 2 per paper, steel must fall to score
START/STOP Audible--last shot
PENALTIES: per current rulebook, USPSA

START POSITION: Standing in Box A, facing downrange, hands natural at sides. Gun loaded in ready condition, holstered.

STAGE PROCEDURE: On signal, from Box A, engage only Pepper Poppers 1&2 Targets T1 & T2, From Box B, engage only Targets T3, T4 and T5, From behind Wall, from either end of wall, engage only Targets T6, T7 and T8

Range 4 [redacted]

SPEED SHOOT APRIL

J. Boggs Range (1)

CM 99-08 Melody Line

RULES: Practical Shooting Handbook, Latest Edition **COURSE DESIGNER:** Mike Davis — Modifications by US Design Team

START POSITION: Standing in Box A, back to targets, toes of both feet against rear fault line of Box A, both wrists above respective shoulders. Handgun is loaded and holstered as per ready condition in rule 8.1.1 and 8.1.2.

STAGE PROCEDURE

Upon start signal, turn, then draw and from Box A engage T1-T6 with only one round per target, then make a mandatory reload and from Box A engage T1-T6 with only one round per target.

SCORING

SCORING: Virginia Count, 12 rounds, 60 points
TARGETS: 6 IPSC
SCORED HITS: Best 2/paper
START - STOP: Audible - Last shot
PENALTIES: Per current edition USPSA Practical Shooting Handbook.
Failure to perform mandatory reload will result in one procedural penalty per shot fired.

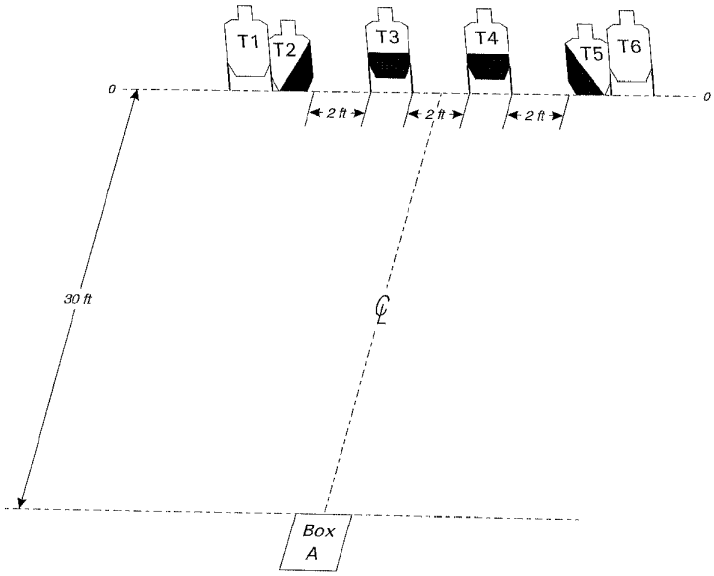

SETUP NOTES: Set T1, T3, T4, and T6 to 5 feet high at shoulders. T2 and T5 are set so top of upper A zones are parallel with top of shoulder on adjacent target. Outer non-scoring edges of T1-T2 and T5-T6 butt together. Other targets are spaced two feet apart edge to edge. Shooting box is 3 feet by 3 feet. Hard cover on T3 & T4 is to bottom perforation of lower A zone. Hard cover on T2 & T5 is as shown.

M. BLAKE 4-13-08 RANGE 2

Watch Your Sight

RULES: Practical Shooting Handbook, Latest Edition **COURSE DESIGNER:** Robert Russell

START POSITION: Standing in Box A, facing downrange, hands above respective shoulders.

STAGE PROCEDURE

On signal, engage T1-T8 with one round each, perform a mandatory reload, re-engage T1-T8 with one round each. All shots must be fired from within Box A.

Stage From Limited Nationals 2000

SCORING

SCORING:	Virginia count, 16 rounds, 80points
TARGETS:	8 IPSC, USP, PP
SCORED HITS:	Best 2 per IPSC
START-STOP:	Audible - Last shot
PENALTIES:	Procedural. -10
	No-shoot hit. -10
	Extra shot. -10
	Extra hit. -10
	Miss. -10

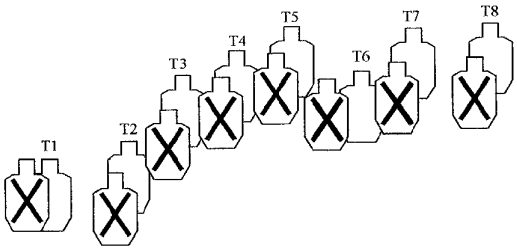

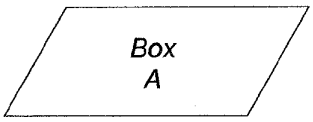

SETUP NOTES:

RO NOTES: